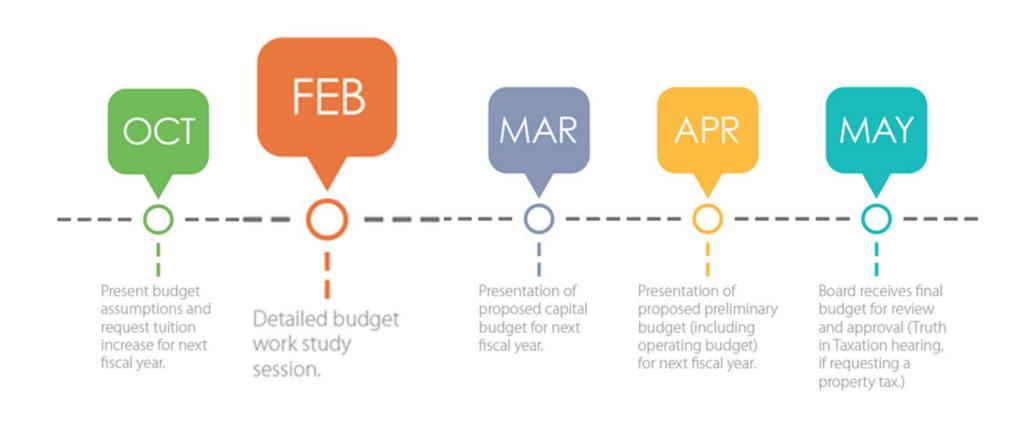


Budget Timeline



Agenda

Context

Revenues

Expenditures

Strengths and Challenges

Context







Yavapai College

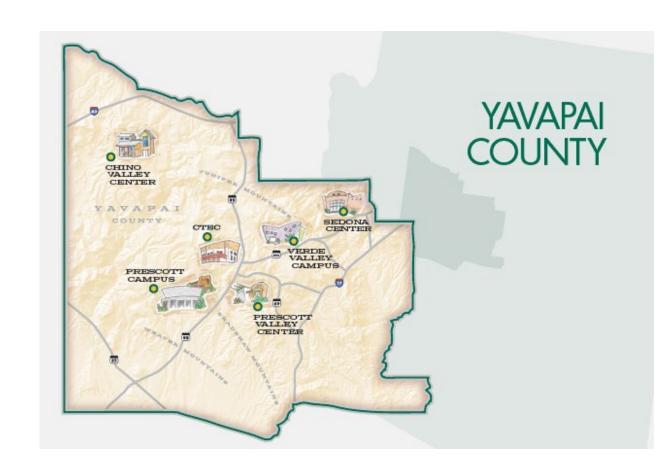
• Priorities: Education, Economic Development, Social & Cultural Opportunities

• Mission: YC transforms lives and strengthens the local economy through education

• Vision: YC ensures our community is a premier place to learn, work and live

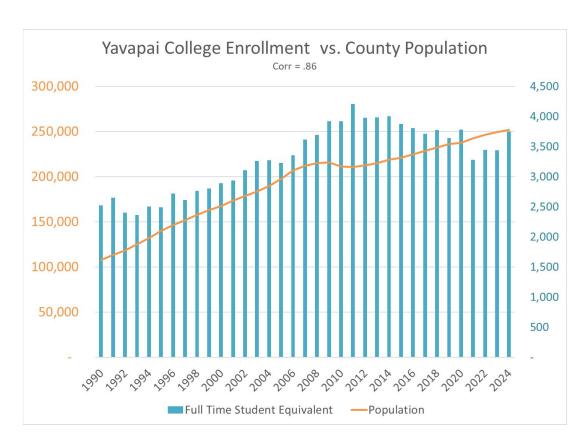
YC Profile

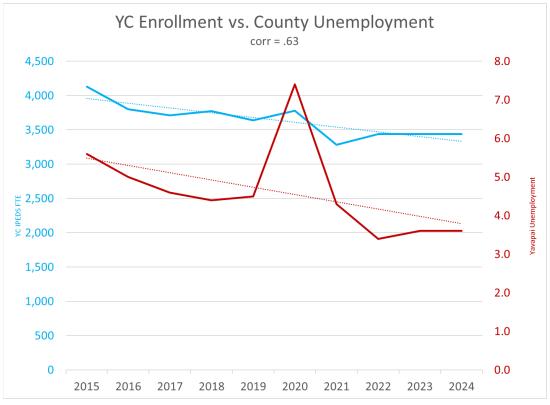
- 8100 sq mi service district
- >10,000 students served online, in high schools and libraries, and at 6 YC locations
- 2 Bachelors, 7 Associates and 75+ certs
- Unique programs include Aviation, Gunsmithing, NARTA (Police), Southwest Wine Center, and Osher Lifelong Learning Institute
- Accredited by Higher Learning Commission
- >1/3 county HS grads attend Yavapai College



Yavapai College **CTEC Career Technical Education** 3D Print Automation **Automotive** Chino **Aviation Ag Science** Construction Commercial Truck Diesel Sedona (89A) High Voltage **Electronics** Culinary UAS **Engineering Performing Arts** Electrician Chino Valley Gunsmithing Ind. Plant Technician Verde Valley **Prescott Power Systems Advanced Mfg CNT Precision Machining** Agriculture **Education 89A** Welding Allied Health 260 **EMT** Film & Media (Automotive) **Fire Science** Construction **NARTA** (Education) (169) **EMT** Nursing (Fire Science) **Performing Arts Prescott HVAC Sciences** Dewey-Humboldt Valley Nursing **Visual Arts Allied Health Online** Sciences Off site **EMT Visual Arts Business** Wit & Enology LPN **LEGEND** RN to BSN **Visual Arts** Gen Ed Community Ed CTE

Traditional Enrollment Drivers





Traditional College Students

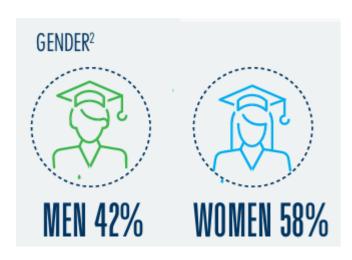


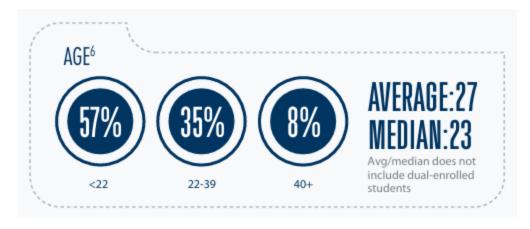


- Straight from high school (18-24)
- Full time
- No dependents
- Not working full time
- Live in dorms
- Financial support from family

Today's Community College Students







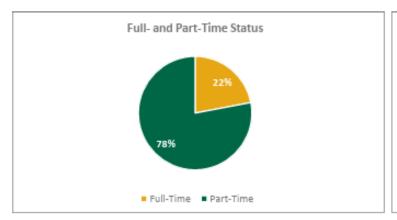
2019-2020 EMPLOYMENT STATUS ⁵	
43% Full-time Students Employed Full Time	59% Part-time Students Employed Full Time
30% Full-time Students Employed Part Time	Part-time Students Employed Part Time

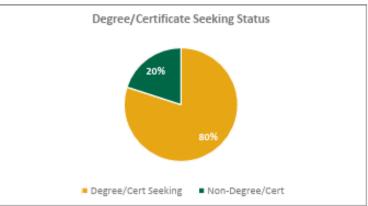
2019-2020 % OF STUDENTS APPLYING FOR AID⁵

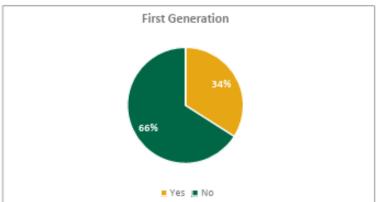


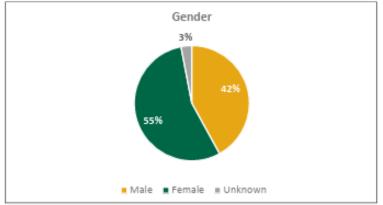


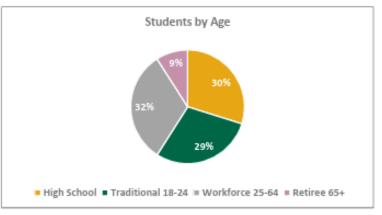


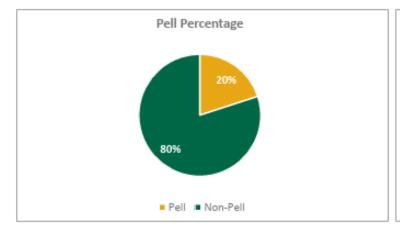


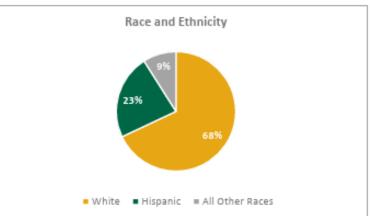




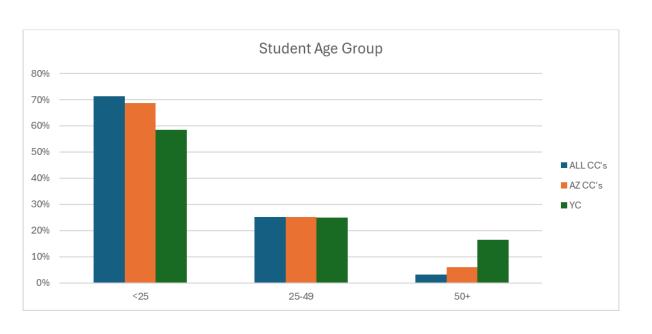


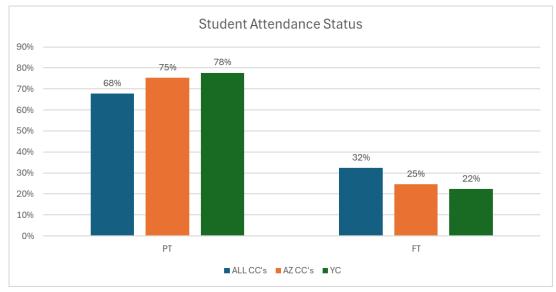






Student Population Benchmarks





YC	<25	25-49	50+
Part Time	74%	76%	95%
Personal Interest	3%	15%	76%
High School Student	51%	0%	0%
Occupation Major	50%	48%	16%
Hispanic/Latino	27%	19%	5%
White	60%	64%	81%

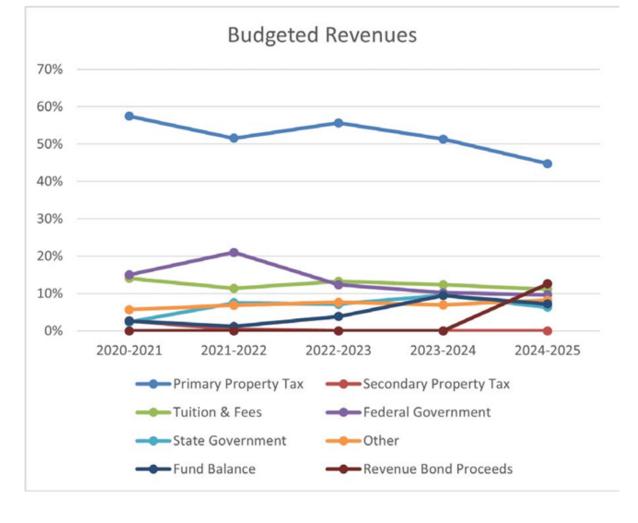
A budget is more than just revenues and expenses— it shows what we are passionate about.





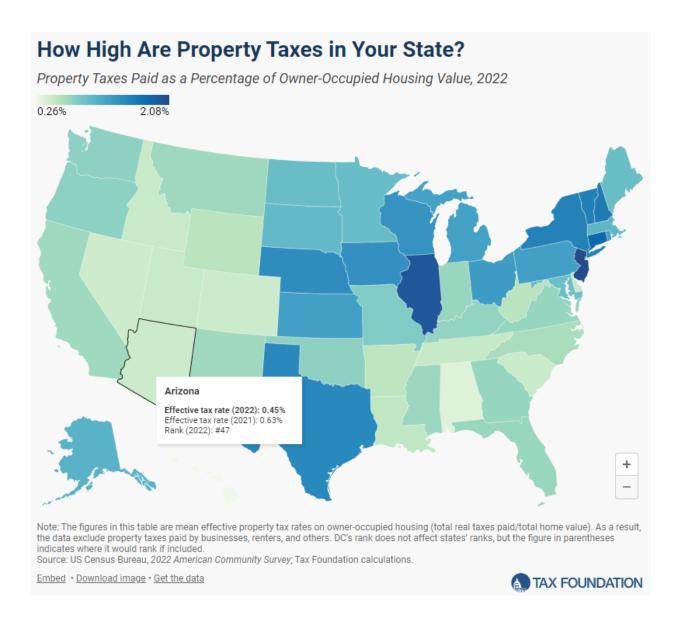
YC Finances Revenues

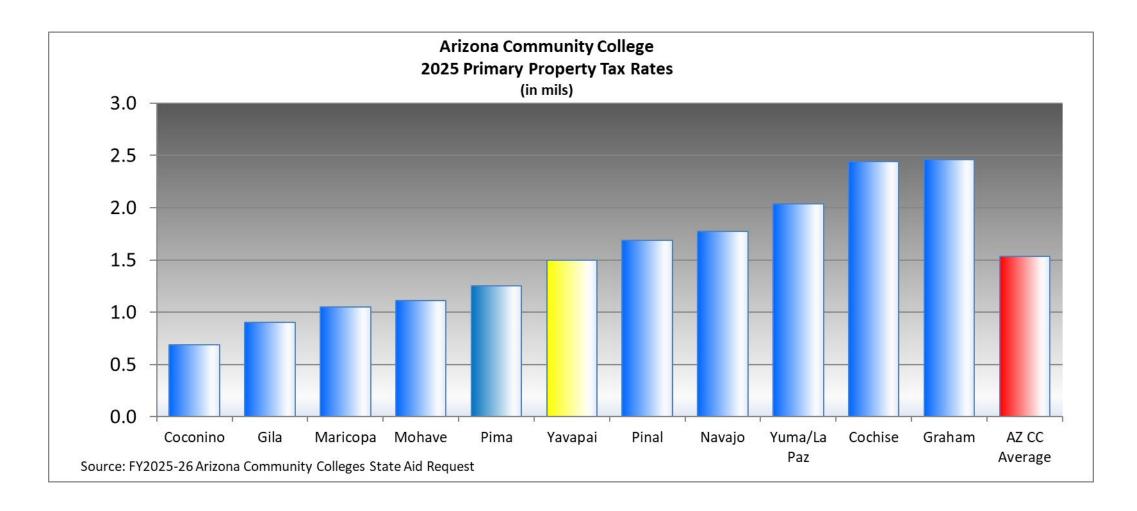
DISCUSSION OF BUDGETED REVENUES



Budgeted Revenues by Type	2020-2021	2021-2022	2022-2023	2023-2024	2024-2025	5 Yr Change
Primary Property Tax	\$ 47,516,000	\$ 47,924,100	\$ 49,860,100	\$ 53,455,100	\$ 56,735,800	19%
Secondary Property Tax	2,233,700	405,500	-	-	-	-100%
Tuition & Fees	11,647,000	10,574,000	11,860,000	12,896,000	14,111,000	21%
Federal Government	12,435,000	19,520,000	11,060,000	10,616,800	12,295,800	-1%
State Government	1,957,800	6,987,800	6,414,900	9,997,000	8,022,500	310%
Revenue Bond Proceeds	-	-	-	-	16,000,000	100%
Other	4,722,100	6,417,500	6,889,600	7,248,400	10,458,800	121%
Fund Balance	 2,178,400	1,107,800	3,478,500	9,889,300	9,171,300	321%
	\$ 82,690,000	\$ 92,936,700	\$ 89,563,100	\$ 104,102,600	\$ 126,795,200	47%

Property Taxes

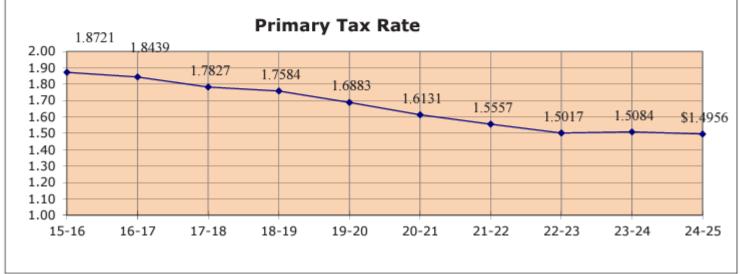




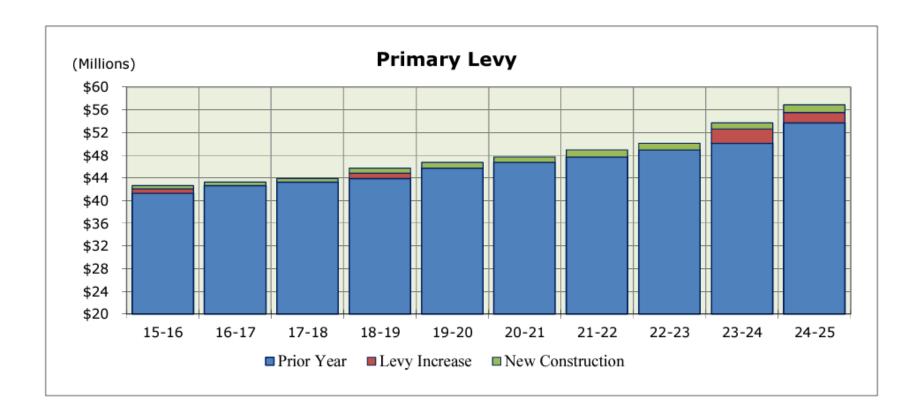
AZ has 4th lowest Property Tax in US - TaxFoundation.org

Changes in Property Value vs. Tax Rate

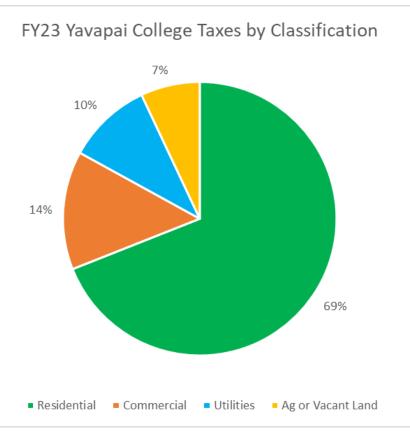




Property Taxes

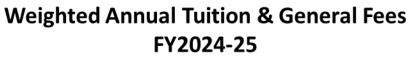


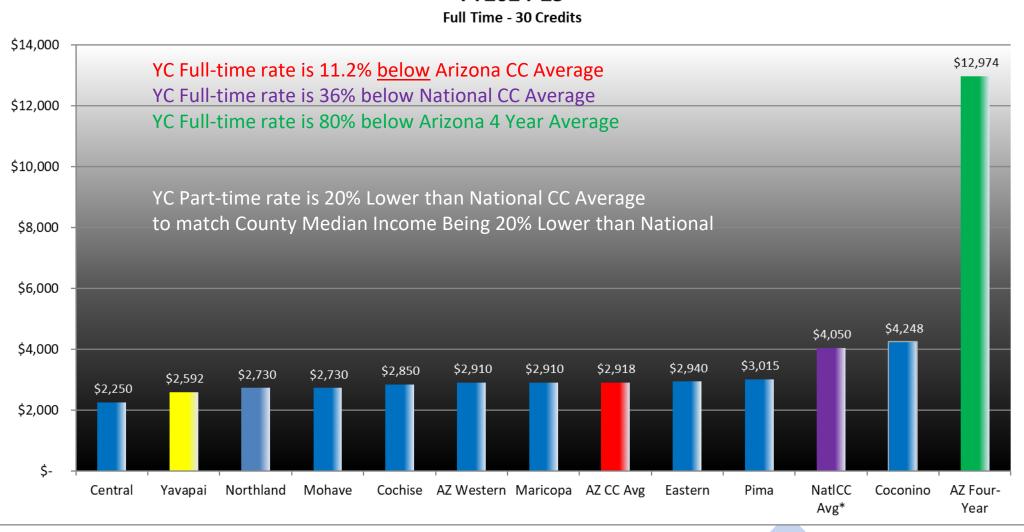
~\$11 annual increase on the median home value of \$545,000

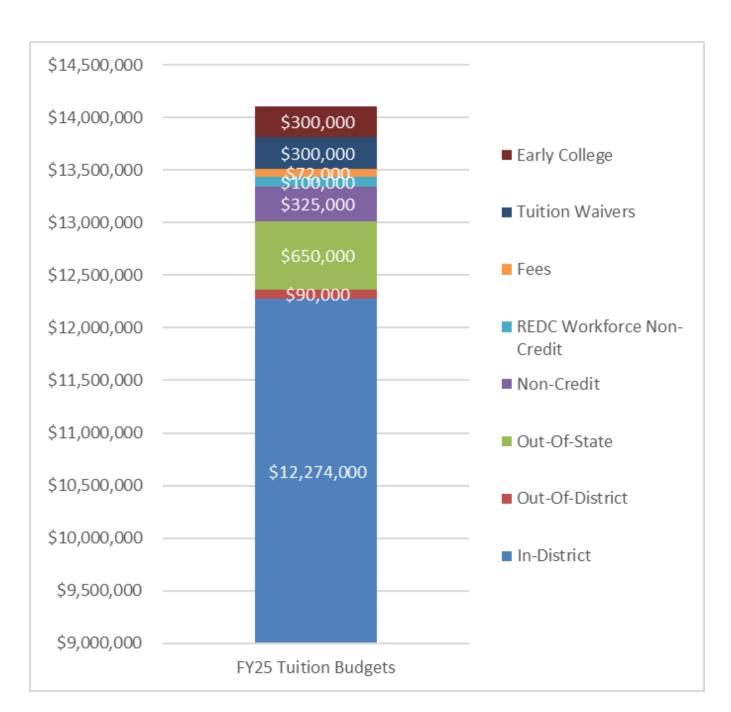


	Top Taxpayers	Programs
1	Freeport McMoran	Diesel, Electrical Instrumentation, Industrial Machine Maintenance, Welding
2	Arizona Public Service	Lineworker and Electrical Instrumentation Technology
3	Unisource Energy Corporation	Diesel, Industrial Machine Maintenance
4	Drake Cement	Diesel, Electrical Instrumentation, Industrial Machine Maintenance, Welding
5	Transwestern Pipeline Company LLC	Welding
6	Burlington Northern Santa Fe Railway Company	Diesel, Electrical Instrumentation, Industrial Machine Maintenance, Welding
7	Phoenix Cement Co	Diesel, Electrical Instrumentation, Industrial Machine Maintenance, Welding
8	EL Paso Natural Gas Company	Diesel, Industrial Machine Maintenance
9	Wal-Mart	Business, Gen Ed
10	New Enchantment LLC	Business, Gen Ed

Top 50 Taxpayers provide 13.1% of total Property Tax Revenue







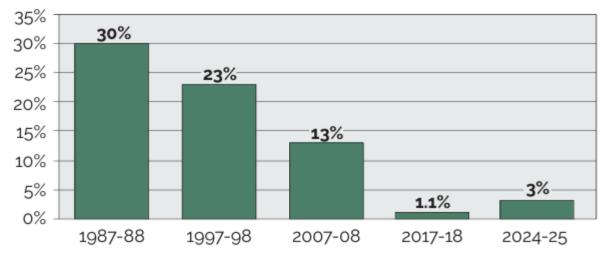
Tuition Details

Revenue Sources

- Property Tax
- Tuition
- State

ARIZONA DEFUNDED COMMUNITY COLLEGES

(State Appropriations of Unrestricted Funds)






Unrestricted State Support

STATE APPROPRIATIONS

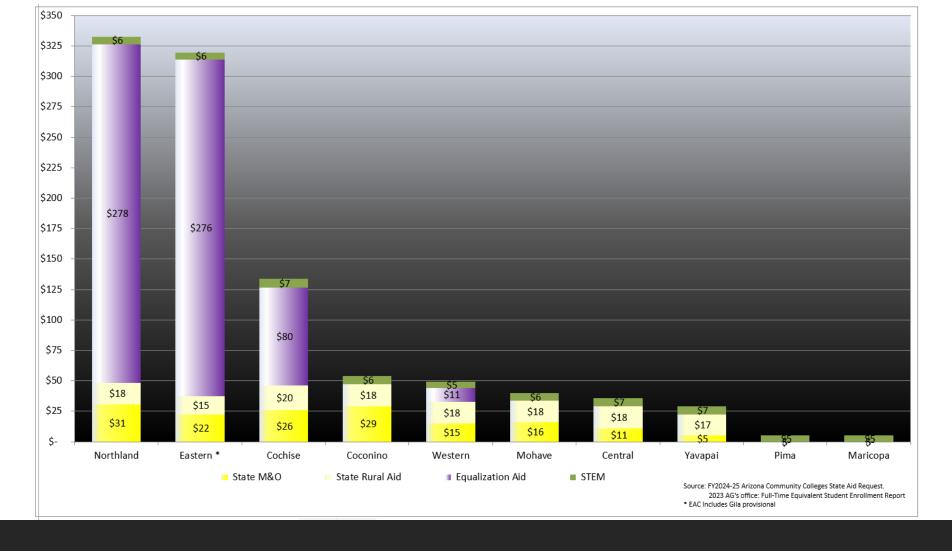
Maintenance Support Rural Community College Aid - One Time Rural Community College Aid - Recurring Sub-total State Appropriations

\$ 371,300
-
1,833,600
\$ 2,204,900



3%

"The university and all other state educational institutions shall be...as nearly free as possible."



FY25
Total State Support for Community Colleges


Per Student Credit Hour



Exhibit 2

SUMMARY OF EXPENSE DATA

Expenditures by Fund		2022-2023 Actual	2023-2024 Budget			2024-2025 Proposed	Dollar (\$) Difference	Percentage (%) Difference	
Current Funds									
Current General Fund - Unrestricted	\$	52,545,000	\$	59,010,200	\$	64,025,200	\$ 5,015,000	8.5%	
Auxiliary Enterprises		5,740,900		6,560,200		8,451,900	1,891,700	28.8%	
Sub-Total Current Funds - Unrestricted	\$	58,285,900	\$	65,570,400	\$	72,477,100	\$ 6,906,700	10.5%	
Current Funds - Restricted		15,246,100		19,242,800		20,152,600	909,800	4.7%	
TOTAL CURRENT FUNDS	\$	73,532,000	\$	84,813,200	\$	92,629,700	\$ 7,816,500	9.2%	
Plant Funds									
Unexpended Plant Fund	\$	7,356,800	\$	18,028,600	\$	31,745,500	\$ 13,716,900	76.1%	
Retirement of Indebtedness		1,258,100		1,258,600		2,416,800	1,158,200	92.02%	
TOTAL PLANT FUNDS	\$	8,614,900	\$	19,287,200	\$	34,162,300	\$ 14,875,100	77.1%	
GRAND TOTAL - CURRENT & PLANT FUNDS	\$	82,146,900	\$	104,100,400	\$	126,792,000	\$ 22,691,600	21.8%	




How We Keep Track of the Money

Exhibit 2

SUMMARY OF EXPENSE DATA

Expenditures by Fund	2022-2023 Actual	2023-2024 Budget	2024-2025 Proposed	Dollar (\$) Difference	Percentage (%) Difference
Current Funds					
Current General Fund - Unrestricted	\$ 52,545,000	\$ 59,010,200	\$ 64,025,200	\$ 5,015,000	8.5%
Auxiliary Enterprises	5,740,900	6,560,200	8,451,900	1,891,700	28.8%
Sub-Total Current Funds - Unrestricted	\$ 58,285,900	\$ 65,570,400	\$ 72,477,100	\$ 6,906,700	10.5%
Current Funds - Restricted	15,246,100	19,242,800	20,152,600	909,800	4.7%
TOTAL CURRENT FUNDS	\$ 73,532,000	\$ 84,813,200	\$ 92,629,700	\$ 7,816,500	9.2%
Plant Funds					
Unexpended Plant Fund	\$ 7,356,800	\$ 18,028,600	\$ 31,745,500	\$ 13,716,900	76.1%
Retirement of Indebtedness	1,258,100	1,258,600	2,416,800	1,158,200	92.02%
TOTAL PLANT FUNDS	\$ 8,614,900	\$ 19,287,200	\$ 34,162,300	\$ 14,875,100	77.1%
GRAND TOTAL - CURRENT & PLANT FUNDS	\$ 82,146,900	\$ 104,100,400	\$ 126,792,000	\$ 22,691,600	21.8%
Expenditures by Program	2022-2023 Actual	2023-2024 Budget	2024-2025 Proposed	Dollar (\$) Difference	Percentage (%) Difference
Instruction	\$ 23,370,500	\$ 30,324,300	\$ 30,674,900	\$ 350,600	1.2%
Public Service	3,414,900	4,801,100	5,816,700	1,015,600	21.2%
Academic Support	5,373,000	6,167,900	6,782,800	614,900	10.0%
Student Services	11,357,000	12,598,600	13,520,900	922,300	7.3%
Institutional Support/Administration	11,912,500	13,186,600	16,676,700	3,490,100	26.5%
Physical Plant Operations/Maintenance	14,422,400	22,403,500	32,647,500	10,244,000	45.7%
Scholarships	8,837,800	8,700,800	9,766,100	1,065,300	12.2%
Auxiliary	2,200,700	3,166,500	4,924,200	1,757,700	55.5%
Retirement of Indebtedness	1,258,100	1,258,600	2,466,800	1,208,200	96.0%
Contingency		1,492,500	3,515,400	2,022,900	135.5%
TOTAL BUDGET	\$ 82,146,900	\$ 104,100,400	\$ 126,792,000	\$ 22,691,600	21.8%



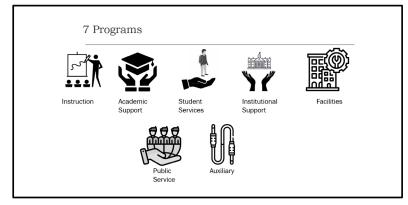
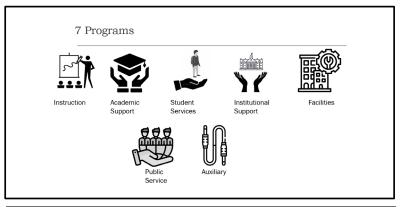


Exhibit 2

SUMMARY OF EXPENSE DATA

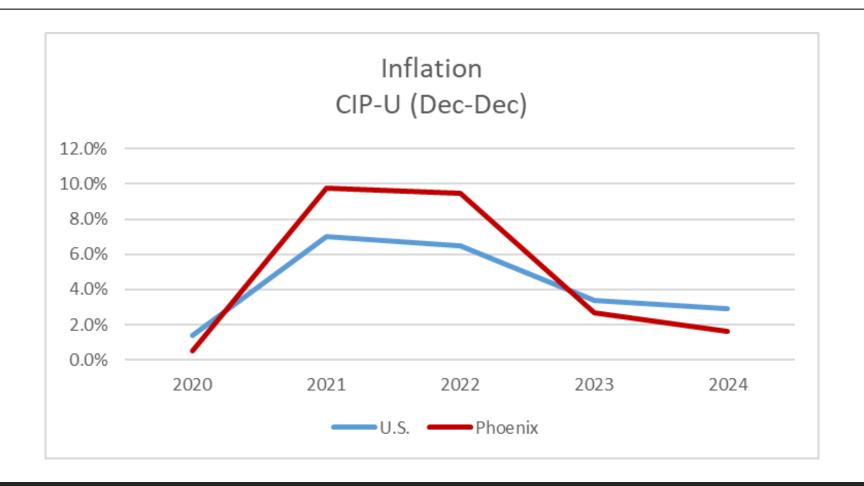
Expenditures by Fund	2022-2023 Actual	2023-2024 Budget	2024-2025 Proposed	Dollar (\$) Difference	Percentage (%) Difference
Current Funds					
Current General Fund - Unrestricted	\$ 52,545,000	\$ 59,010,200	\$ 64,025,200	\$ 5,015,000	8.5%
Auxiliary Enterprises	5,740,900	6,560,200	8,451,900	1,891,700	28.8%
Sub-Total Current Funds - Unrestricted	\$ 58,285,900	\$ 65,570,400	\$ 72,477,100	\$ 6,906,700	10.5%
Current Funds - Restricted	15,246,100	19,242,800	20,152,600	909,800	4.7%
TOTAL CURRENT FUNDS	\$ 73,532,000	\$ 84,813,200	\$ 92,629,700	\$ 7,816,500	9.2%
Plant Funds					
Unexpended Plant Fund	\$ 7,356,800	\$ 18,028,600	\$ 31,745,500	\$ 13,716,900	76.1%
Retirement of Indebtedness	1,258,100	1,258,600	2,416,800	1,158,200	92.02%
TOTAL PLANT FUNDS	\$ 8,614,900	\$ 19,287,200	\$ 34,162,300	\$ 14,875,100	77.1%
GRAND TOTAL - CURRENT & PLANT FUNDS	\$ 82,146,900	\$ 104,100,400	\$ 126,792,000	\$ 22,691,600	21.8%
Expenditures by Program	2022-2023 Actual	2023-2024 Budget	2024-2025 Proposed	Dollar (\$) Difference	Percentage (%) Difference
Instruction	\$ 23,370,500	\$ 30,324,300	\$ 30,674,900	\$ 350,600	1.2%
Public Service	3,414,900	4,801,100	5,816,700	1,015,600	21.2%
Academic Support	5,373,000	6,167,900	6,782,800	614,900	10.0%
Student Services	11,357,000	12,598,600	13,520,900	922,300	7.3%
Institutional Support/Administration	11,912,500	13,186,600	16,676,700	3,490,100	26.5%
Physical Plant Operations/Maintenance	14,422,400	22,403,500	32,647,500	10,244,000	45.7%
Scholarships	8,837,800	8,700,800	9,766,100	1,065,300	12.2%
Auxiliary	2,200,700	3,166,500	4,924,200	1,757,700	55.5%
Retirement of Indebtedness	1,258,100	1,258,600	2,466,800	1,208,200	96.0%
Contingency	-	1,492,500	3,515,400	2,022,900	135.5%
TOTAL BUDGET	\$ 82,146,900	\$ 104,100,400	\$ 126,792,000	\$ 22,691,600	21.8%
Expenditures by Natural Expense	2022-2023 Actual	2023-2024 Budget	2024-2025 Proposed	Dollar (\$) Difference	Percentage (%) Difference
Salaries and Benefits	\$ 49,328,400	\$ 55,394,300	\$ 61,594,900	\$ 6,200,600	11.2%
Supplies	4,265,300	5,771,000	6,883,400	1,112,400	19.3%
Contractual Services and Other	5,928,700	8,190,400	9,682,600	1,492,200	18.2%
Communications and Utilities	2,081,510	2,160,200	2,392,300	232,100	10.7%
Travel, Conferences & Memberships	1,325,800	1,206,800	1,580,400	373,600	31.0%
Scholarships	8,837,800	8,700,800	9,766,100	1,065,300	12.2%
Capital Projects and Equipment	9,121,290	19,925,800	28,960,100	9,034,300	45.3%
Debt payments	1,258,100	1,258,600	2,416,800	1,158,200	92.0%
Contingency		1,492,500	3,515,400	2,022,900	135.5%
Total	\$ 82,146,900	\$ 104,100,400	\$ 126,792,000	\$ 22,691,600	21.8%



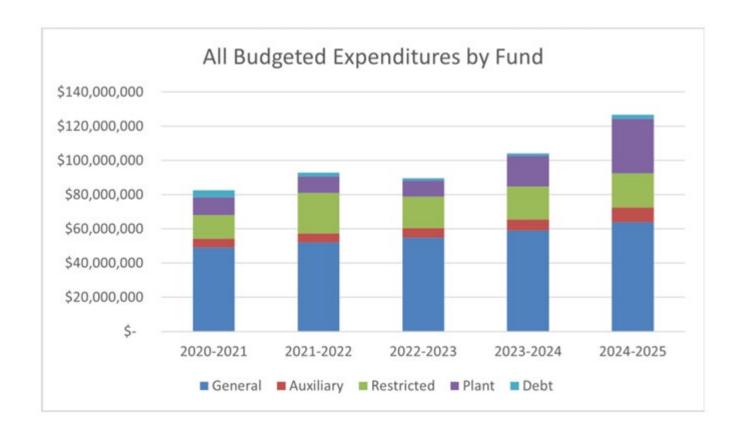




5 Year Inflation



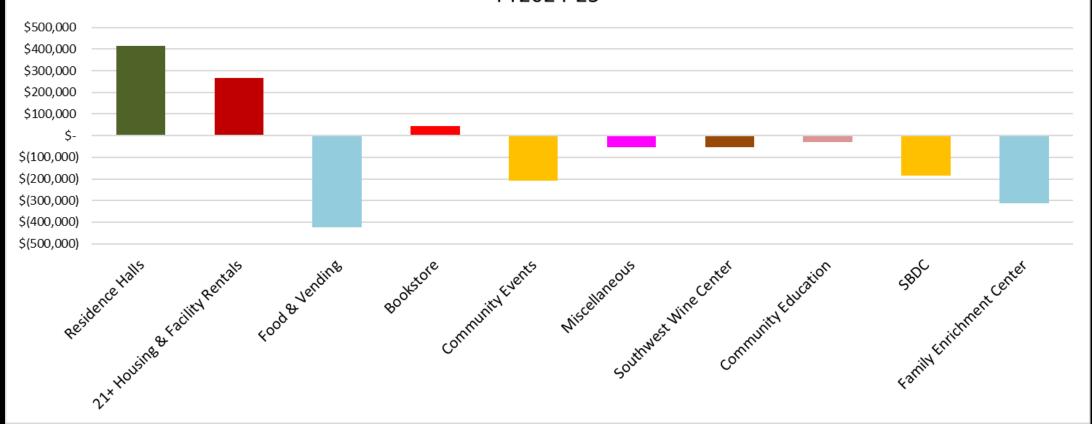
21.1% US 24.1 PHX



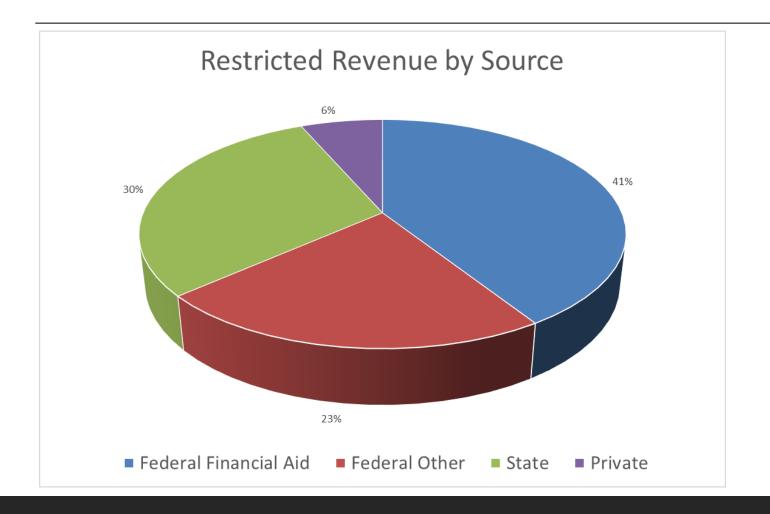
All Budgeted Expenditures by Fund	2020-2021		2021-2022		2022-2023			23-2024	2024-2025		5 Yr %
General	\$	49,234,600	\$	52,034,800	\$	54,908,300	\$	59,010,200	\$	64,025,200	30.0%
Auxiliary		5,089,000		5,368,200		5,543,100		6,560,200		8,451,900	66.1%
Restricted		13,831,000		23,618,500		18,448,100		19,242,800		20,152,600	45.7%
Plant		10,405,500		9,654,300		9,405,500		18,028,600		31,745,500	205.1%
Debt		4,129,900		2,260,900		1,258,100		1,258,600		2,416,800	-41.5%
	\$	82,690,000	\$	92,936,700	\$	89,563,100	\$	104,100,400	\$	126,792,000	53.3%

Auxiliaries Budgeted Surplus/(Deficit)

Without Overhead Allocation FY2024-25



Restricted Fund



U.S. DOE - Adult Education 673,100 U.S. DOE - Financial Aid Cluster 7,933,800 U.S. DOE - Vocational Education 279,700 U.S. DOE - COVID-19 Aid - U.S. DOE - Open Text Rural AZ 1,012,000 U.S. DOL - QUEST Workforce & Jobs 500,000 U.S. DOL - FastTrack to LPN Grant 200,000 U.S. DHHS - Substance Abuse Prevention 280,000 U.S. DA - Rural Business Development 109,700 U.S. Small Business Administration 265,500 Other 460,300 Subtotal \$ 12,295,800 State Grants and Contracts \$ 305,000 AZ DHS - Health/Wellness Nursing Initiative 600,000 AZ DES - Childcare - Other 156,000 Subtotal \$ 1,061,000 Private Gifts, Grants and Contracts \$ 1,061,000 Private Gifts, Grants and Contracts \$ 1,061,000 Private Gifts, Grants and Contracts \$ 1,061,000 Subtotal \$ 1,1,000 OTHER REVENUES AND ADDITIONS \$ 1,259,200 OTHER REVENUES AND ADDITIONS \$ 1,420,000 Prop. 207 Workforce Development / STEM \$ 2,7			2024-2025 <u>Proposed</u>
U.S. DOE - Adult Education 673,100 U.S. DOE - Financial Aid Cluster 7,933,800 U.S. DOE - Vocational Education 279,700 U.S. DOE - COVID-19 Aid - U.S. DOE - Open Text Rural AZ 1,012,000 U.S. DOL - QUEST Workforce & Jobs 500,000 U.S. DOL - FastTrack to LPN Grant 200,000 U.S. DHHS - Substance Abuse Prevention 280,000 U.S. DA - Rural Business Development 109,700 U.S. Small Business Administration 265,500 Other 460,300 Subtotal \$ 12,295,800 State Grants and Contracts \$ 305,000 AZ DHS - Health/Wellness Nursing Initiative 600,000 AZ DES - Childcare - Other 156,000 Subtotal \$ 1,061,000 Private Gifts, Grants and Contracts \$ 1,061,000 Private Gifts, Grants and Contracts \$ 1,061,000 Private Gifts, Grants and Contracts \$ 1,061,000 Subtotal \$ 1,1,000 OTHER REVENUES AND ADDITIONS \$ 1,259,200 OTHER REVENUES AND ADDITIONS \$ 1,420,000 Prop. 207 Workforce Development / STEM \$ 2,7	 Federal Grants and Contracts		
U.S. DOE - Financial Aid Cluster	U.S. DOE - Student Support Services	\$	581,700
U.S. DOE - Vocational Education U.S. DOE - COVID-19 Aid U.S. DOE - Open Text Rural AZ U.S. DOL - QUEST Workforce & Jobs U.S. DOL - QUEST Workforce & Jobs U.S. DOL - FastTrack to LPN Grant U.S. DHHS - Substance Abuse Prevention U.S. DA - Rural Business Development U.S. Small Business Administration U.S. Date Administration U.S. Date Administration U.S. Date U.	U.S. DOE - Adult Education		673,100
U.S. DOE - COVID-19 Aid - U.S. DOE - Open Text Rural AZ 1,012,000 U.S. DOL - QUEST Workforce & Jobs 500,000 U.S. DOL - FastTrack to LPN Grant 200,000 U.S. DHHS - Substance Abuse Prevention 280,000 U.S. DA - Rural Business Development 109,700 U.S. Small Business Administration 265,500 Other 460,300 Subtotal \$ 12,295,800 State Grants and Contracts \$ 305,000 AZ DOE - Adult Education \$ 305,000 AZ DHS - Health/Wellness Nursing Initiative 600,000 AZ DES - Childcare - Other 156,000 Subtotal \$ 1,061,000 Private Gifts, Grants and Contracts \$ 1,061,000 Private Gifts, Grants and Contracts \$ 114,700 Bernard Osher Foundation \$ 17,061,000 Freeport-McMoRan 101,000 Other 164,500 Subtotal \$ 1,259,200 OTHER REVENUES AND ADDITIONS \$ 1,420,000 Prop. 301 Workforce Development \$ 1,420,000 Prop. 207 Workforce Development/STEM 2,700,000 State Appropri	U.S. DOE - Financial Aid Cluster		7,933,800
U.S. DOE - Open Text Rural AZ 1,012,000 U.S. DOL - QUEST Workforce & Jobs 500,000 U.S. DOL - FastTrack to LPN Grant 200,000 U.S. DHHS - Substance Abuse Prevention 280,000 U.S. DA - Rural Business Development 109,700 U.S. Small Business Administration 265,500 Other 460,300 Subtotal \$ 12,295,800 State Grants and Contracts \$ 305,000 AZ DOE - Adult Education \$ 305,000 AZ DHS - Health/Wellness Nursing Initiative 600,000 AZ DES - Childcare - Other 156,000 Subtotal \$ 1,061,000 Private Gifts, Grants and Contracts \$ 1,061,000 Private Gifts, Grants and Contracts \$ 114,700 Bernard Osher Foundation \$ 17,061,000 Yavapai College Foundation \$ 79,000 Freeport-McMoRan 101,000 Other 164,500 Subtotal \$ 1,259,200 OTHER REVENUES AND ADDITIONS \$ 1,420,000 Prop. 301 Workforce Development \$ 1,420,000 Prop. 207 Workforce Development/STEM 2,700,000 Stat	U.S. DOE - Vocational Education		279,700
U.S. DOL - QUEST Workforce & Jobs U.S. DOL - FastTrack to LPN Grant U.S. DOL - FastTrack to LPN Grant U.S. DHHS - Substance Abuse Prevention U.S. DA - Rural Business Development U.S. Small Business Administration Other Subtotal State Grants and Contracts AZ DOE - Adult Education AZ DHS - Health/Wellness Nursing Initiative AZ DES - Childcare Other Subtotal Private Gifts, Grants and Contracts Bernard Osher Foundation Yavapai College Foundation Freeport-McMoRan Other Subtotal OTHER REVENUES AND ADDITIONS Prop. 301 Workforce Development Prop. 207 Workforce Development/STEM State Appropriation - STEM Workforce Programs 500,000 280,			-
U.S. DOL - FastTrack to LPN Grant 200,000 U.S. DHHS - Substance Abuse Prevention 280,000 U.S. DA - Rural Business Development 109,700 U.S. Small Business Administration 265,500 Other 460,300 Subtotal \$ 12,295,800 State Grants and Contracts \$ 305,000 AZ DOE - Adult Education \$ 305,000 AZ DHS - Health/Wellness Nursing Initiative 600,000 AZ DES - Childcare - Other 156,000 Subtotal \$ 1,061,000 Private Gifts, Grants and Contracts \$ 114,700 Bernard Osher Foundation \$ 114,700 Yavapai College Foundation \$ 79,000 Freeport-McMoRan 101,000 Other 164,500 Subtotal \$ 1,259,200 OTHER REVENUES AND ADDITIONS \$ 1,420,000 Prop. 301 Workforce Development \$ 1,420,000 Prop. 207 Workforce Development/STEM 2,700,000 State Appropriation - STEM Workforce Programs 636,600			1,012,000
U.S. DHHS - Substance Abuse Prevention 280,000 U.S. DA - Rural Business Development 109,700 U.S. Small Business Administration 265,500 Other 460,300 Subtotal \$ 12,295,800 State Grants and Contracts \$ 305,000 AZ DOE - Adult Education \$ 305,000 AZ DHS - Health/Wellness Nursing Initiative 600,000 AZ DES - Childcare - Other 156,000 Subtotal \$ 1,061,000 Private Gifts, Grants and Contracts \$ 114,700 Bernard Osher Foundation \$ 79,000 Freeport-McMoRan 101,000 Other 164,500 Subtotal \$ 1,259,200 OTHER REVENUES AND ADDITIONS \$ 1,420,000 Prop. 301 Workforce Development \$ 1,420,000 Prop. 207 Workforce Development/STEM 2,700,000 State Appropriation - STEM Workforce Programs 636,600	1		,
U.S. DA - Rural Business Development U.S. Small Business Administration Other Subtotal State Grants and Contracts AZ DOE - Adult Education AZ DHS - Health/Wellness Nursing Initiative AZ DES - Childcare Other Subtotal Private Gifts, Grants and Contracts Bernard Osher Foundation Yavapai College Foundation Freeport-McMoRan Other Subtotal OTHER REVENUES AND ADDITIONS Prop. 301 Workforce Development Prop. 207 Workforce Development/STEM State Appropriation - STEM Workforce Programs 109,700 460,300 \$ 12,295,800 \$ 12,295,800 \$ 100,000 \$ 400,00			•
U.S. Small Business Administration 265,500 Other 460,300 Subtotal \$ 12,295,800 State Grants and Contracts \$ 305,000 AZ DOE - Adult Education \$ 305,000 AZ DHS - Health/Wellness Nursing Initiative 600,000 AZ DES - Childcare - Other 156,000 Subtotal \$ 1,061,000 Private Gifts, Grants and Contracts Bernard Osher Foundation \$ 114,700 Yavapai College Foundation 879,000 Freeport-McMoRan 101,000 Other 164,500 Subtotal \$ 1,259,200 OTHER REVENUES AND ADDITIONS \$ 1,420,000 Prop. 301 Workforce Development \$ 1,420,000 Prop. 207 Workforce Development/STEM 2,700,000 State Appropriation - STEM Workforce Programs 636,600			,
Other 460,300 Subtotal \$ 12,295,800 State Grants and Contracts \$ 305,000 AZ DOE - Adult Education \$ 305,000 AZ DHS - Health/Wellness Nursing Initiative 600,000 AZ DES - Childcare - Other 156,000 Subtotal \$ 1,061,000 Private Gifts, Grants and Contracts Bernard Osher Foundation \$ 79,000 Yavapai College Foundation 879,000 Freeport-McMoRan 101,000 Other 164,500 Subtotal \$ 1,259,200 OTHER REVENUES AND ADDITIONS \$ 1,420,000 Prop. 301 Workforce Development \$ 1,420,000 Prop. 207 Workforce Development/STEM 2,700,000 State Appropriation - STEM Workforce Programs 636,600			,
Subtotal \$ 12,295,800 State Grants and Contracts 305,000 AZ DOE - Adult Education \$ 305,000 AZ DHS - Health/Wellness Nursing Initiative 600,000 AZ DES - Childcare - Other 156,000 Subtotal \$ 1,061,000 Private Gifts, Grants and Contracts Bernard Osher Foundation \$ 114,700 Yavapai College Foundation 879,000 Freeport-McMoRan 101,000 Other 164,500 Subtotal \$ 1,259,200 OTHER REVENUES AND ADDITIONS \$ 1,420,000 Prop. 301 Workforce Development \$ 1,420,000 Prop. 207 Workforce Development/STEM 2,700,000 State Appropriation - STEM Workforce Programs 636,600			•
State Grants and Contracts 4 305,000 AZ DOE - Adult Education \$ 305,000 AZ DHS - Health/Wellness Nursing Initiative 600,000 AZ DES - Childcare - Other 156,000 Subtotal \$ 1,061,000 Private Gifts, Grants and Contracts Bernard Osher Foundation \$ 114,700 Yavapai College Foundation 879,000 Freeport-McMoRan 101,000 Other 164,500 Subtotal \$ 1,259,200 OTHER REVENUES AND ADDITIONS \$ 1,420,000 Prop. 301 Workforce Development \$ 2,700,000 Prop. 207 Workforce Development/STEM 2,700,000 State Appropriation - STEM Workforce Programs 636,600	1 04.10.		
AZ DOE - Adult Education AZ DHS - Health/Wellness Nursing Initiative AZ DES - Childcare Other Subtotal Private Gifts, Grants and Contracts Bernard Osher Foundation Yavapai College Foundation Freeport-McMoRan Other Subtotal OTHER REVENUES AND ADDITIONS Prop. 301 Workforce Development Prop. 207 Workforce Development/STEM State Appropriation - STEM Workforce Programs \$ 305,000 \$ 600,000 \$ 600,000 \$ 1,061,000 \$ 1,061,000 \$ 114,700 \$ 114,700 \$ 879,000 \$ 101,000 \$ 101,000 \$ 1,259,200 \$ 1,259,200 \$ 1,420,000 \$ 2,700,000 \$ 5 366,600	Subtotal	\$	12,295,800
AZ DOE - Adult Education AZ DHS - Health/Wellness Nursing Initiative AZ DES - Childcare Other Subtotal Private Gifts, Grants and Contracts Bernard Osher Foundation Yavapai College Foundation Freeport-McMoRan Other Subtotal OTHER REVENUES AND ADDITIONS Prop. 301 Workforce Development Prop. 207 Workforce Development/STEM State Appropriation - STEM Workforce Programs \$ 305,000 \$ 600,000 \$ 600,000 \$ 1,061,000 \$ 1,061,000 \$ 114,700 \$ 114,700 \$ 879,000 \$ 101,000 \$ 101,000 \$ 1,259,200 \$ 1,259,200 \$ 1,420,000 \$ 2,700,000 \$ 5 366,600	State Grants and Contracts		
AZ DHS - Health/Wellness Nursing Initiative AZ DES - Childcare Other Subtotal Private Gifts, Grants and Contracts Bernard Osher Foundation Yavapai College Foundation Freeport-McMoRan Other Subtotal OTHER REVENUES AND ADDITIONS Prop. 301 Workforce Development Prop. 207 Workforce Development/STEM State Appropriation - STEM Workforce Programs 600,000 600,000 \$ 1,061,000 \$ 1,061,000 \$ 114,700 \$ 101,000 \$ 101,000 \$ 1,259,200		¢	305 000
AZ DES - Childcare Other Subtotal Private Gifts, Grants and Contracts Bernard Osher Foundation Yavapai College Foundation Freeport-McMoRan Other Subtotal OTHER REVENUES AND ADDITIONS Prop. 301 Workforce Development Prop. 207 Workforce Development/STEM State Appropriation - STEM Workforce Programs 156,000 \$ 1,061,000 \$ 114,700 \$ 101,000 \$ 101,000 \$ 1,259,200 \$ 1,420,000 \$ 2,700,000 \$ 636,600		Ψ	•
Other 156,000 Subtotal \$ 1,061,000 Private Gifts, Grants and Contracts Bernard Osher Foundation \$ 114,700 Yavapai College Foundation 879,000 Freeport-McMoRan 101,000 Other 164,500 Subtotal \$ 1,259,200 OTHER REVENUES AND ADDITIONS Prop. 301 Workforce Development \$ 1,420,000 Prop. 207 Workforce Development/STEM 2,700,000 State Appropriation - STEM Workforce Programs 636,600	· · · · · · · · · · · · · · · · · · ·		-
Subtotal \$ 1,061,000 Private Gifts, Grants and Contracts Bernard Osher Foundation \$ 114,700 Yavapai College Foundation 879,000 Freeport-McMoRan 101,000 Other 164,500 Subtotal \$ 1,259,200 OTHER REVENUES AND ADDITIONS Frop. 301 Workforce Development \$ 1,420,000 Prop. 207 Workforce Development/STEM 2,700,000 State Appropriation - STEM Workforce Programs 636,600			156,000
Private Gifts, Grants and Contracts \$ 114,700 Bernard Osher Foundation \$ 879,000 Yavapai College Foundation 101,000 Freeport-McMoRan 101,000 Other 164,500 Subtotal \$ 1,259,200 OTHER REVENUES AND ADDITIONS \$ 1,420,000 Prop. 301 Workforce Development \$ 2,700,000 Prop. 207 Workforce Development/STEM 2,700,000 State Appropriation - STEM Workforce Programs 636,600	Subtotal	\$	
Bernard Osher Foundation \$ 114,700 Yavapai College Foundation 879,000 Freeport-McMoRan 101,000 Other 164,500 \$ 1,259,200 OTHER REVENUES AND ADDITIONS Prop. 301 Workforce Development \$ 1,420,000 Prop. 207 Workforce Development/STEM 2,700,000 State Appropriation - STEM Workforce Programs 636,600			
Yavapai College Foundation 879,000 Freeport-McMoRan 101,000 Other 164,500 Subtotal \$ 1,259,200 OTHER REVENUES AND ADDITIONS Frop. 301 Workforce Development \$ 1,420,000 Prop. 207 Workforce Development/STEM 2,700,000 State Appropriation - STEM Workforce Programs 636,600	Private Gifts, Grants and Contracts		
Freeport-McMoRan 101,000 Other 164,500 Subtotal \$ 1,259,200 OTHER REVENUES AND ADDITIONS Frop. 301 Workforce Development \$ 1,420,000 Prop. 207 Workforce Development/STEM 2,700,000 State Appropriation - STEM Workforce Programs 636,600		\$	114,700
Other 164,500 Subtotal \$ 1,259,200 OTHER REVENUES AND ADDITIONS Prop. 301 Workforce Development \$ 1,420,000 Prop. 207 Workforce Development/STEM 2,700,000 State Appropriation - STEM Workforce Programs 636,600			
Subtotal \$ 1,259,200 OTHER REVENUES AND ADDITIONS Prop. 301 Workforce Development \$ 1,420,000 Prop. 207 Workforce Development/STEM 2,700,000 State Appropriation - STEM Workforce Programs 636,600	l '		,
OTHER REVENUES AND ADDITIONS Prop. 301 Workforce Development \$ 1,420,000 Prop. 207 Workforce Development/STEM 2,700,000 State Appropriation - STEM Workforce Programs 636,600	1		
Prop. 301 Workforce Development \$ 1,420,000 Prop. 207 Workforce Development/STEM 2,700,000 State Appropriation - STEM Workforce Programs 636,600	Subtotal	\$	1,259,200
Prop. 301 Workforce Development \$ 1,420,000 Prop. 207 Workforce Development/STEM 2,700,000 State Appropriation - STEM Workforce Programs 636,600	OTHER REVENUES AND ADDITIONS		
Prop. 207 Workforce Development/STEM 2,700,000 State Appropriation - STEM Workforce Programs 636,600		\$	1 420 000
State Appropriation - STEM Workforce Programs 636,600	· ·	Ψ	
a gaptotai :3 4.7.30.000	Subtotal	\$	4,756,600

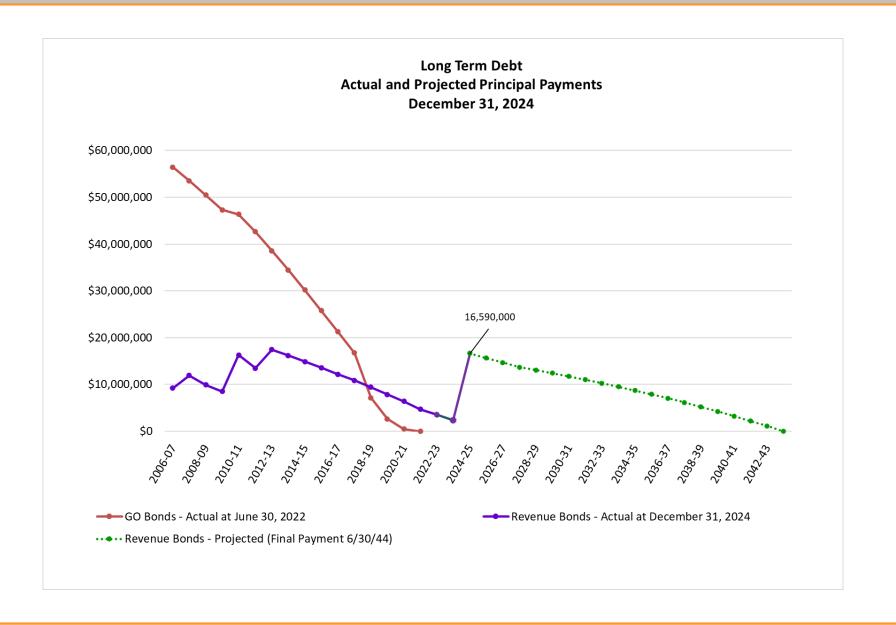
Plant Fund Analysis

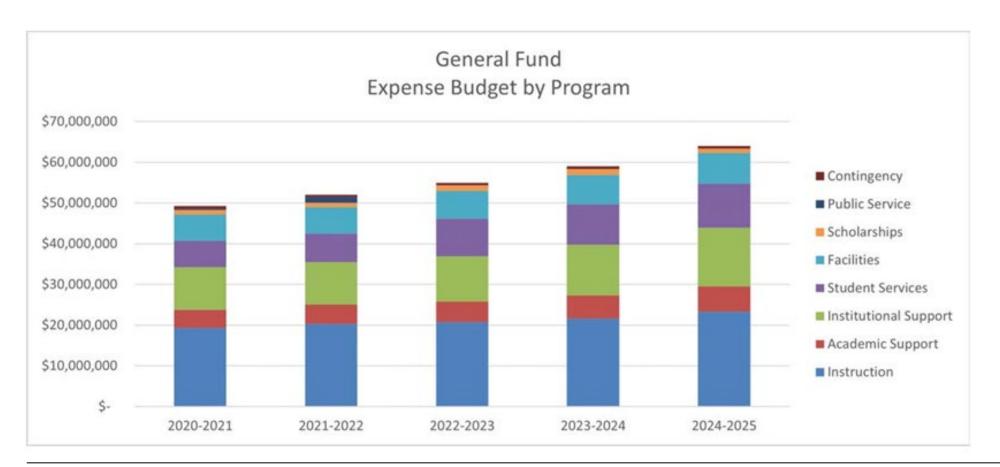
Capital Investments

- Planned Maintenance \$4M
- Unplanned \$.3M
- Capital Improvement \$18.9M
- Equipment \$2.5M
- Furniture, Fixtures & Equipment \$.3M
- ERP Software upgrade \$1.5M
- Contingency \$2.8M

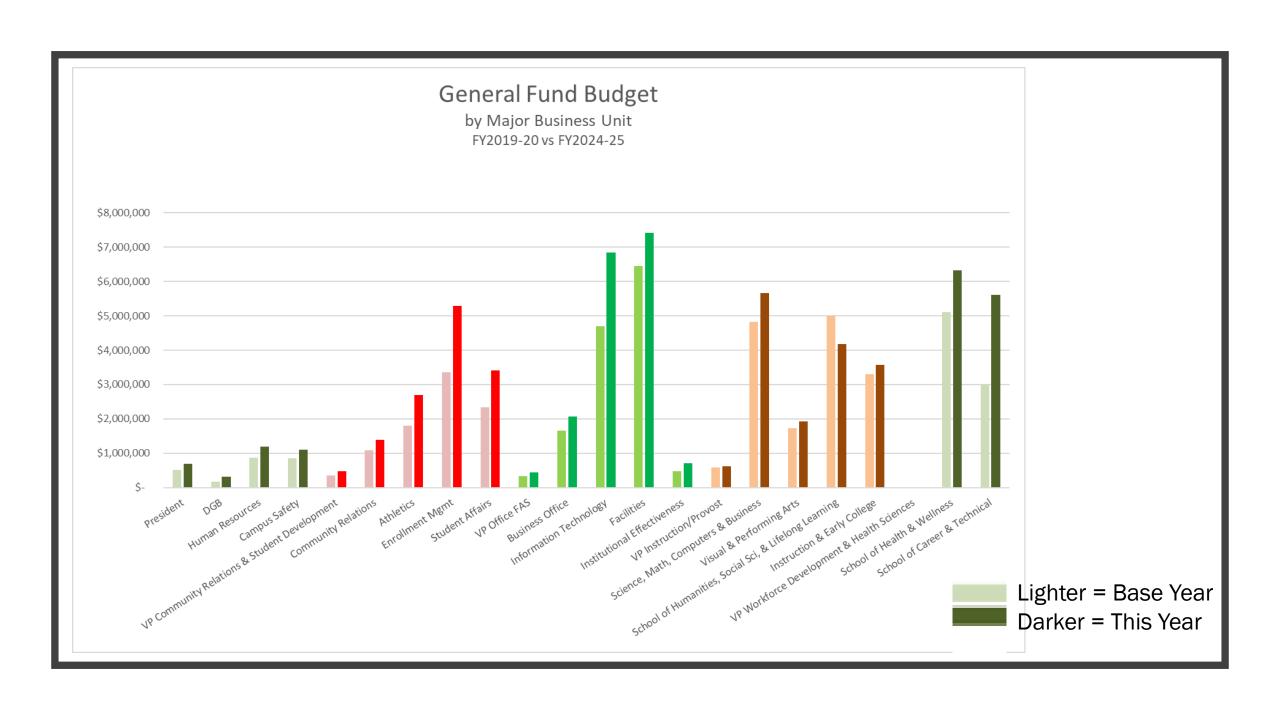
 We will go in-depth at March DGB meeting







General Fund Expense Budget by Program	2020-2021	2021-2022	2022-2023	2023-2024	2024-2025	5 Yr %
Instruction	\$ 19,327,900	\$ 20,306,400	\$ 20,751,600	\$ 21,652,400	\$ 23,308,900	20.6%
Academic Support	4,432,200	4,740,800	5,065,600	5,663,900	6,252,400	41.1%
Institutional Support	10,487,100	10,482,900	11,083,400	12,403,400	14,404,600	37.4%
Student Services	6,479,600	6,943,700	9,222,800	10,015,100	10,842,600	67.3%
Facilities	6,467,100	6,542,400	6,832,500	7,192,400	7,473,500	15.6%
Scholarships	1,121,900	1,013,200	1,409,900	1,440,600	1,085,800	-3.2%
Public Service	348,800	1,475,400	12,500	12,400	27,400	-92.1%
Contingency	570,000	530,000	530,000	630,000	630,000	10.5%
	\$ 49,234,600	\$ 52,034,800	\$ 54,908,300	\$ 59,010,200	\$ 64,025,200	



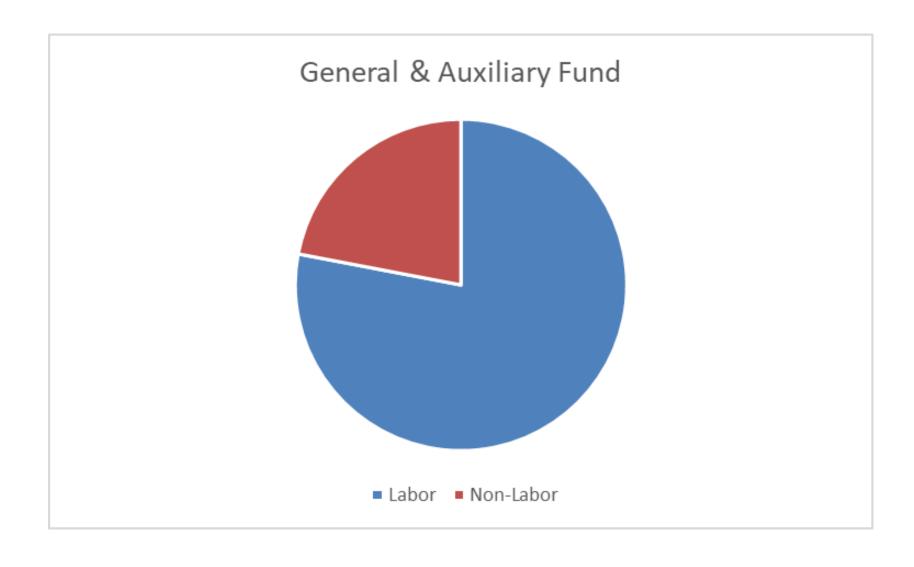
5 Year College-wide Operating Budget Analysis

Investments in SP, Ends, KPI's

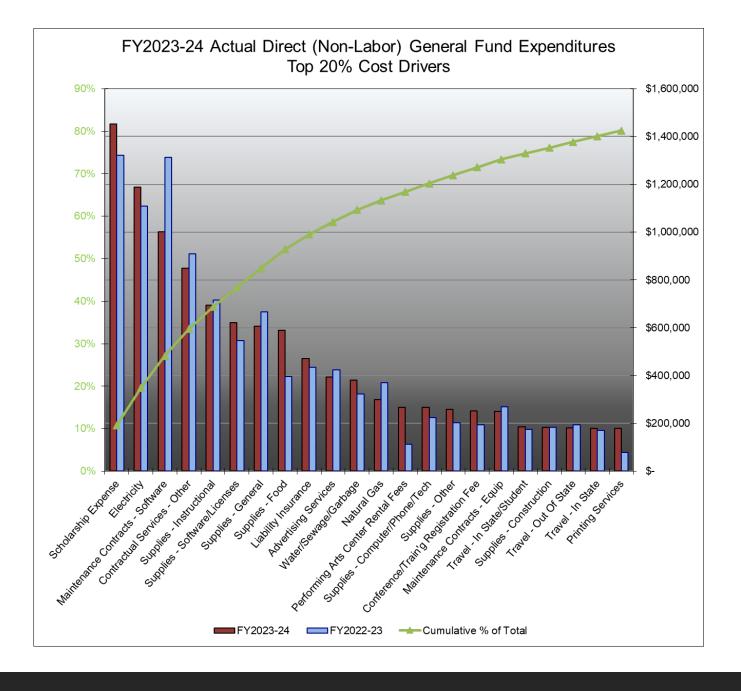
- Strategic Plan
 - Belonging: Gen1, SGA, SOL, deepen CBO partnerships, market-based compensation, Professional Development
 - Living Wage: Law, VVSTC, Pipeline AZ, LPN, BSN, BS Bus, CDT, PPL, 3D Print
 - Adult Learners: Hispanic Outreach, Single Stop, Expand Housing, Prison Education
 - Delivery: OER, Online Best-Practices, Early College Academy, VR/AR, Upgrade ERP

- DGB Priorities
 - Education: Supplemental Instruction
 - Net Price: Ful-time & Senior Discounts, Promise
 - Economic: REDC & WD expansion
 - Community: Athletics expansion
- KPI
 - Retention/ Grad & Transfer: Reduce Advisor Load

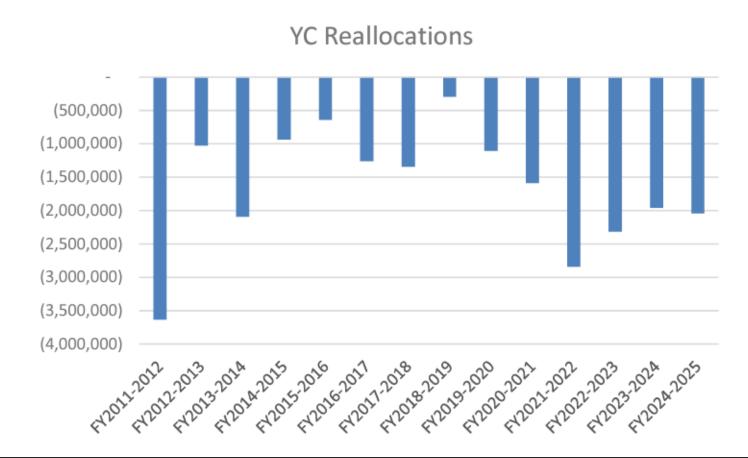
Budget Overview



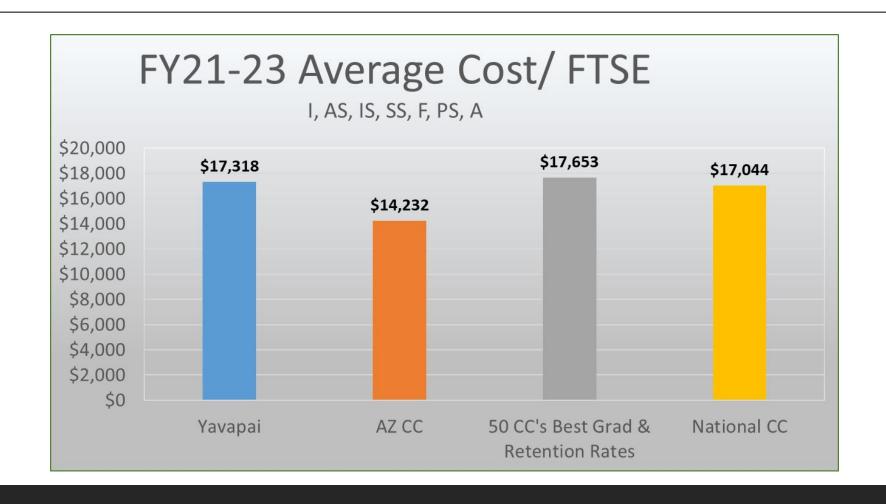
By Natural Expense



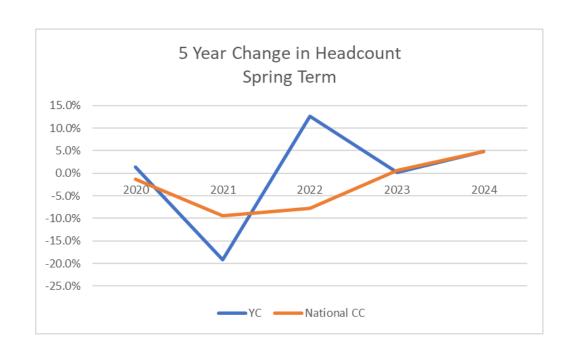
Controlling Costs

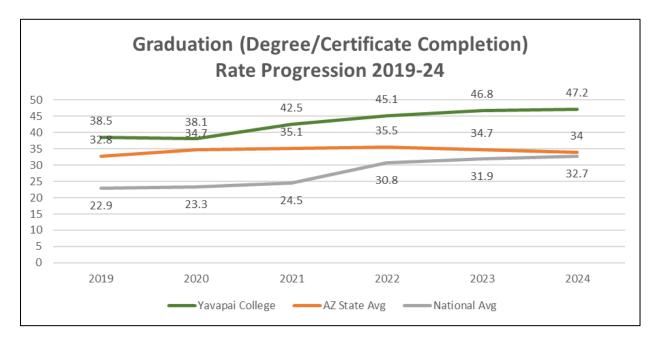


Benchmark: Justifiable Cost



Investing in Improved Outcomes

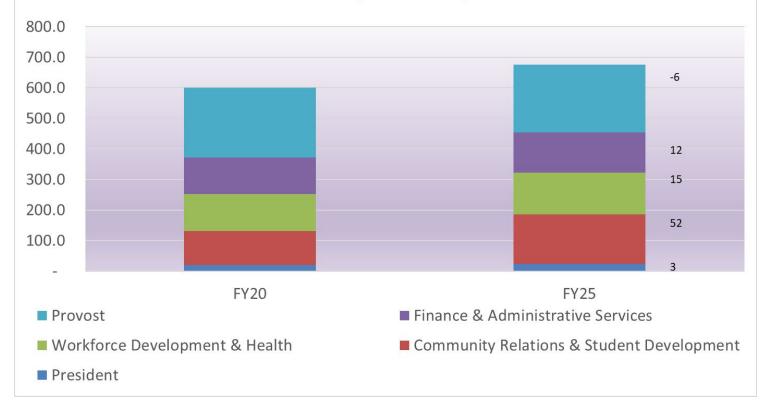




Labor

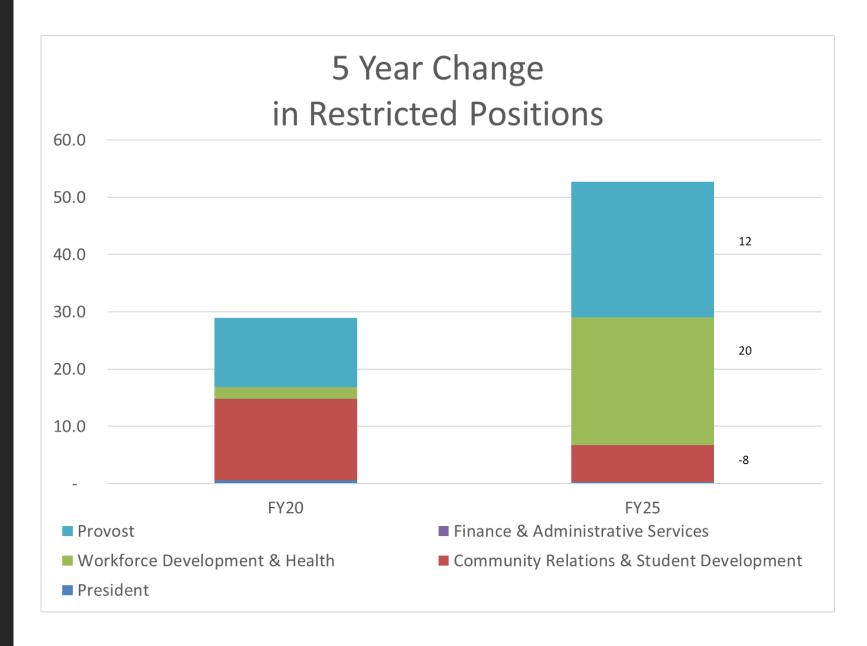
Cost Driver

5 Year Change in Positions General and Auxiliary FY20 - FY25



Restricted Labor

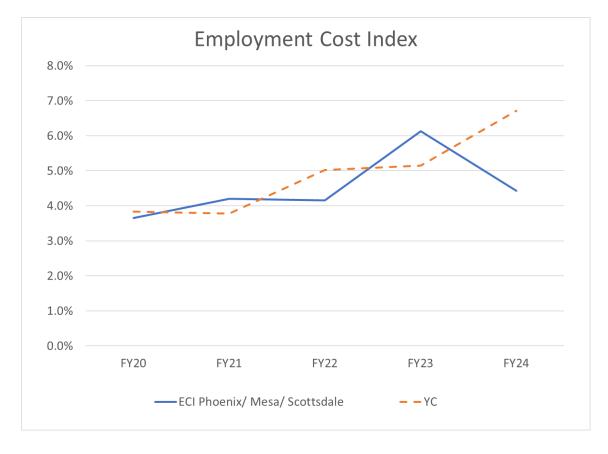
Advances Mission



Labor

•~78% YC General & Auxiliary Fund Budgets

Huron Compensation Study





Expenditure Limit

AZ Expenditure Limit

Constitutional Amendment

Public entities can spend the same amount of public funds per capita today as in 1980, adjusted for inflation (GDP deflator)



GDP-d 3x CPI 3.9x



Property Taxes \$56,735,800

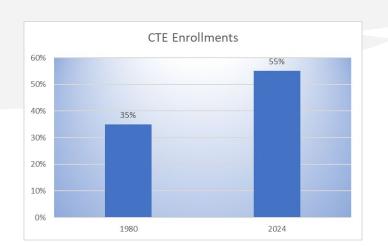
Tuition & Fees 14,111,000

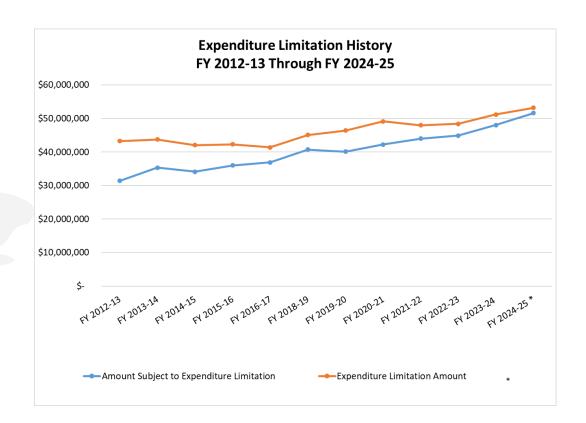
Federal Government, 12,295,800 Other 26,455,600

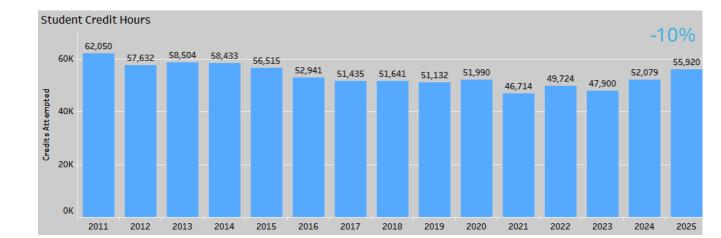
Fund Balance 9,171,300

State Government 8,022,500

Expenditure Limit






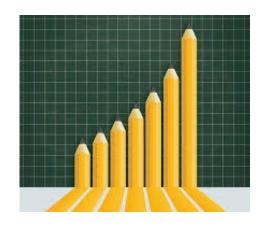


Revenue vs. EL





Options



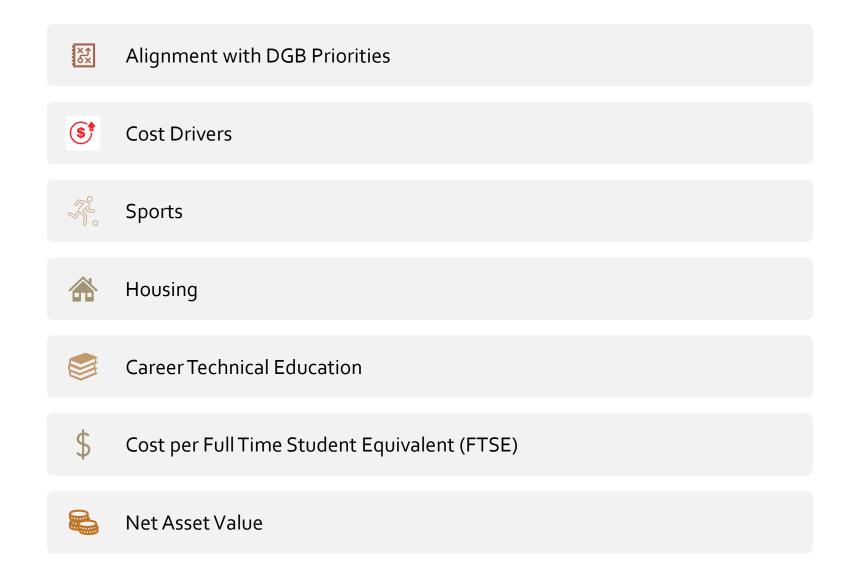
Grow Credit Enrollment (where we can at least break even)



Increase Profits/
Reduce Subsidies



Set Higher Limit



Things you should know about YC Expenses

Challenges

Demographics

Cost of Living

Mix of Products & Services

Technology Investments

Competition

Expenditure Limit

Questions and Discussion

